

#### **APPLICATION**

SafeTrace DLS-IT is a metallic tracer tube covered with composite materials¹ that lower thermal conductance to reduce heat transfer. SafeTrace provides a predictable heat output along a traced pipe to prevent hot spots and overheating. It replaces bare metallic tracers that often waste energy and stress pipe works by raising pipe temperatures much higher than desired.

SafeTrace DLS-IT tracers utilize a safety yellow identification jacket² to signify materials potentially dangerous, such as steam per ASME/ANSI Al3.1-1996. All SafeTrace IT tracers also comply with ASTM Std C-1055, which requires that human skin temperature be less than 136.4°F (58°C) when in contact with a hot surface for five seconds.³


SafeTrace DLS-IT is supplied in long length coils and may be run continuously from the steam supply manifold, along the pipe and over to the condensate return manifold.

# SPECIFICATIONS/RATINGS

Available tube diameters	3/8" and 10 mm
Nominal O.D.	1" (25 mm)
Available tube materials	copper & stainless steel
Typical pipe temp. range4	-0°F to 130°F (5°C to 54°C)
Max. exposure temperature	420°F (215°C)
Min. installation temperatur	e40°F (-40°C)
Max. recommended steam	pressure .250 psig (17 bar)
Typical max. jacket tempera	ture<136.4°F (58°C)3

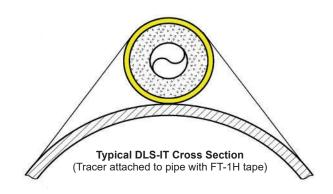
## **BENEFITS**

- · Significantly reduces risk of burns
- Saves up to 50% of steam consumption compared to bare metal tube
- · Predictable heat transfer—no hot spots or overheating
- Faster installation times—can be run continuously from the steam supply to the condensate collection system
- · Longer circuit lengths—fewer steam traps
- · Simple tape-on installation—not steel banding
- Quick delivery
- · Free design assistance



#### CONSTRUCTION

- 1 Copper or stainless steel tube
- 2 Safety yellow polymer jacket

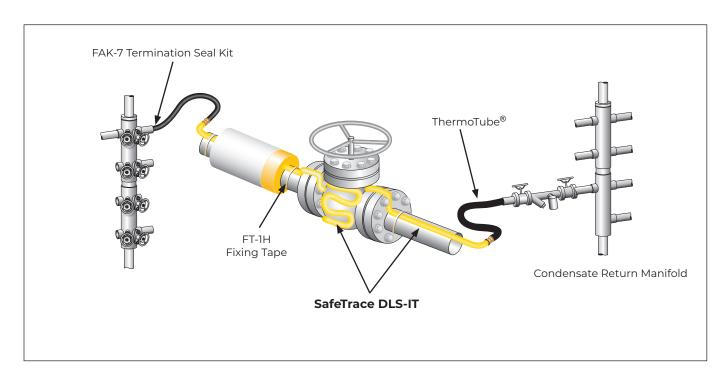


#### Notes

- 1. U.S. Patent No. 6,905,566 B1; Foreign Patents pending.
- 2. Thermon does not purport to address all safety issues, if any, associated with the use of Thermon products when handling steam or other potentially dangerous materials. It is the responsibility of the user to establish appropriate safety and health practices and determine the applicability of regulatory limitations prior to use.
- Based on operating at maximum recommended steam pressure. Temperature derived in accordance with ASTM Std C-1055 and ASTM Std C-1057 (skin temperature after five-second contact).



# **TYPICAL STEAM TRACING SYSTEM**



### **PRODUCT CONFIGURATIONS**

Catalog Number	Tube Material <sup>1</sup>	Tube Dia. (O.D.)	Wall Thickness <sup>2</sup>
DLS-IT-3B32	Copper	3/8"	0.032"
DLS-IT-3A35	SS Welded	3/8"	0.035"
DLS-IT-3F35	SS Seamless	3/8"	0.035"
DLS-IT-10B1	Copper	10 mm	1 mm
DLS-IT-10A1	SS Welded	10 mm	1 mm
DLS-IT-10F1	SS Seamless	10 mm	1 mm

### Notes

- 1. Copper tubing meets ASTM Std B68-B75. Stainless steel tubing meets ASTM Std A269.
- 2. All tracer tubes are available in 0.049" wall thickness; contact Thermon.

# **BASIC ACCESSORIES**



**FT-1H** fixing tape for circumferential banding of SafeTrace tracer to piping every 12" (300 mm) or as required by code or specification. Tape is 1/2" (13 mm) wide x 108' (33 m) long.

**Product Rating** 

Max. Exposure Temp...500°F (260°C) Min. Installation Temp.-40°F (-40°C)





**FAK-7** each kit contains a roll of self-vulcanizing silicone rubber tape and RTV sealant. The kit contains sufficient materials to waterproof approximately six terminations. No heat gun or special tools are needed for installation.

**Product Rating** 

Max. Exposure Temp.400°F (204°C) Min. Application Temp.-64°F (-54°C)